General Hinge Information

Fasteners



1. Flat recessed head wood screw



4. Flat recessed head machine screw



7. Flat recessed head machine screw with grommet nut



10. Slotted head machine screw

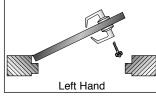
Half and Full Surface Hinge Fastenings

Application of machine screw and cap nut and machine screw and grommet nut.

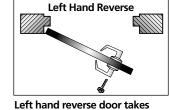
- Through-bolts and grommet nuts regularly furnished with half surface and full surface hinges
- Through-bolts and sleeve nuts available on special order
- Hinge back plates, BP-1, available for hinge sizes
- 4 1/2" (114mm) and 5" (127mm). Holes accommodate either sleeve nuts or grommet nuts
- Special back plates are also available for swing clear hinges

How to Determine Hand of Hinge

- The hand of a hinge is determined from the outside of the door to which it is applied
- The outside of a cupboard, bookcase or closet door is the room side. For other doors, the outside is usually the side from which security is necessary



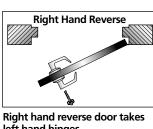
Left hand door takes left hand hinges



right hand hinges



right hand hinges



- It will be observed that this method of determining the hand of loose joint cabinet hinges is exactly the opposite from the furniture manufacturers' standard rule
- To determine the hand of a loose joint hinge: open the hinge with its face toward you. If the knuckle of the right leaf is at the bottom, it is a right hand hinge. If the knuckle of the left leaf is at the bottom, it is a left hand hinge



6







2. Pan recessed head wood screw



5. Flat spanner head wood screw



8. Sleeve nut and machine screw



11. Tek screw



3. Button head torx screw, tamper resistant



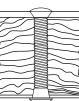
6. Flat head torx screw, tamper resistant



9. Steel capnut and machine screw for labeled doors



and cap nut



Machine screw and grommet nut



BP-1 **Hinge Back Plate** [4 1/2" (114mm) size shown]

Right hand reverse door take